#### **Membership Insights – Hunter**



### WHO PLAYED





# Retention

of members in the region had played Netball previously

8.1%

of Netball players identify as Aboriginal or Torres Strait Islander

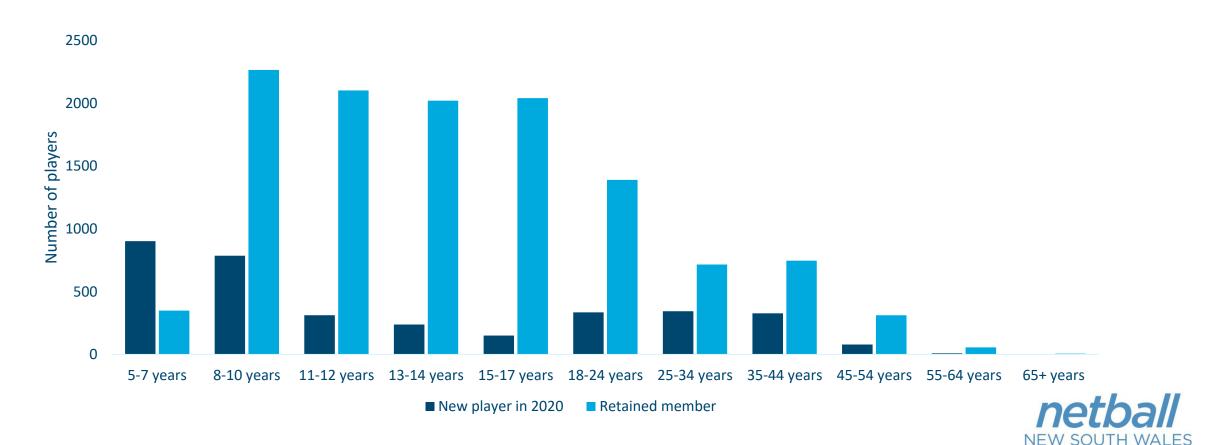
56% live in disadvantaged areas

2.9%

speak a language other than English at home



# Participation across all ages, by retention status



### **Membership Insights – Hunter**

# WHAT DOES PARTICIPATION LOOK LIKE?



of all netball sessions per year were played through a Club/ Association in the region (avg. 36 sessions)





as "Netballers"

#### Swimming

### **Gymnastics**

**D**ance

were also popular activities among netball players.

**HALF** (54%) of players Annual

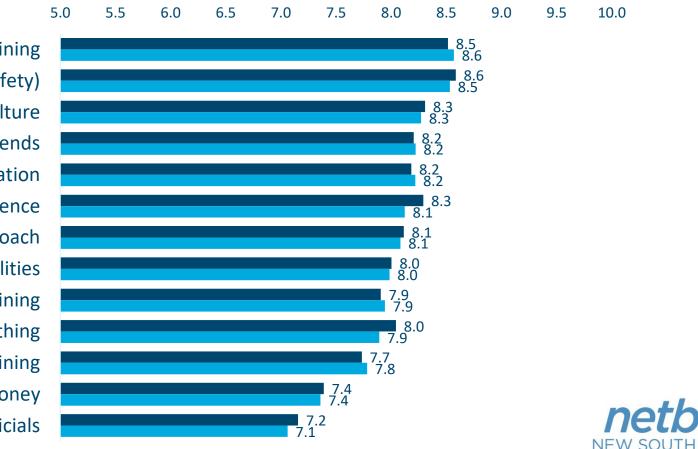
Sport and recreation sessions in

gained by playing netball

But still 48% of players a

'minimally active' or 'inactive'

# **Rating of experience playing Netball**

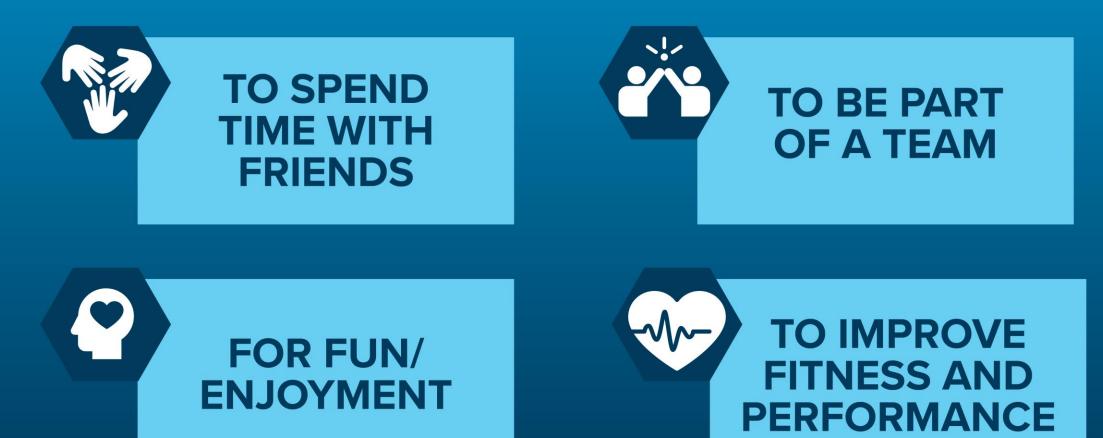


Fun/Enjoyment of game/training Safe environment (includes COVID-19 safety) Inclusive and welcoming culture Appropriate team allocation with peers/friends Access to the game/training location **Overall Netball experience** Skill/experience of the coach Quality of the facilities Appropriate day and time of game/training Appropriate uniform/clothing Appropriate challenge/grade of game/training Value for money Skill/experience of umpires and officials

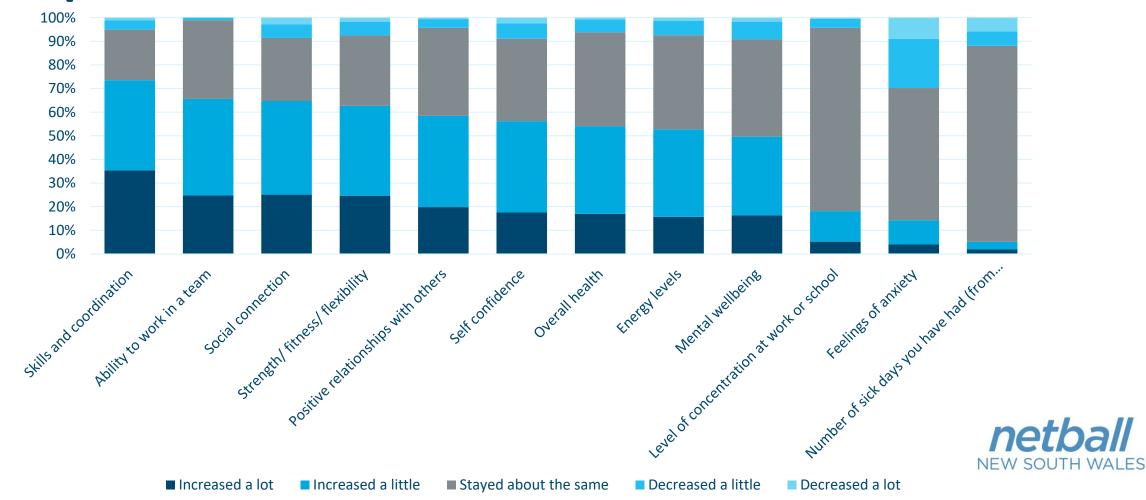
**2020 2021** 

#### **Membership Insights – Hunter**

### MAIN REASONS TO PLAY



## **Impacts of netball**



#### **Membership Insights – Hunter**

## MAIN REASONS TO BE CONSIDERING QUITTING









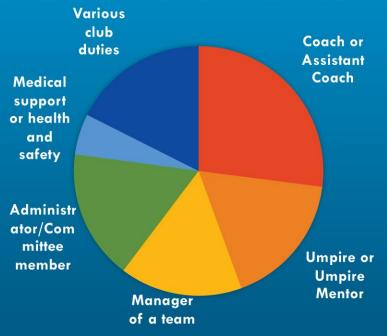


#### **Membership Insights – Hunter**



They have been contributing to netball through non-player roles for **32% of their lives** 

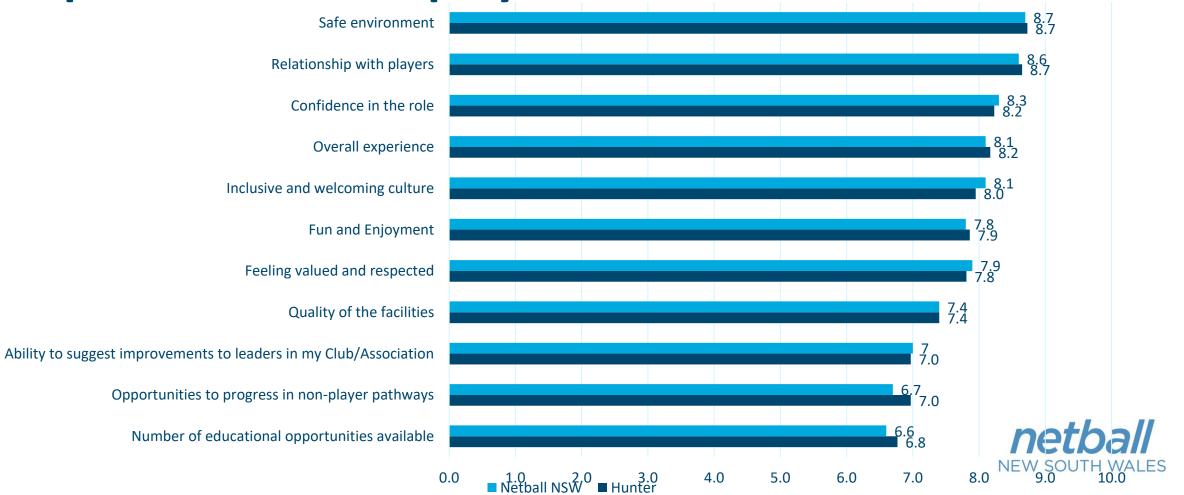
#### **ROLES FULFILLED BY PARTICIPANTS**



#### TOP REASON FOR TAKING PART IN NONPLAYER ROLES

✓ TO BE PART OF THE NETBALL COMMUNITY – TO GIVE BACK
✓ TO DEVELOP ATHLETES AND HELP THEM ACHIEVE THEIR GOALS
✓ TO BE MORE INVOLVED WITH FAMILY MEMBERS INTERESTS

# **Experience of non-players**



#### **Membership Insights – Hunter**

### **RETENTION OF NON-PLAYERS**



OF NON-PLAYERS WERE PLANNING TO CONTINUE TAKING PART IN THE NEXT 12 MONTHS

### PREFERRED FORM OF RECOGNITION



**BEING ACCEPTED AS A VALUED TEAM MEMBER** 

PERSONAL THANK YOU

**FEEDBACK ABOUT MY CONTRIBUTION** 

#### **Membership Insights – Hunter**

### **UMPIRES ON THE HUNTER**



#### ON AVERAGE UMPIRES HAD COMPLETED NETBALL NSW ONLINE EDUCATION IN THE PAST 12 MONTHS (26%)

# EDUCATION QUALITY WAS RATED HIGHLY

