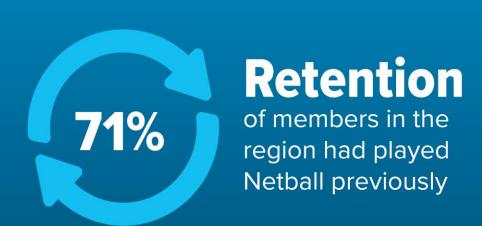


WHO PLAYED

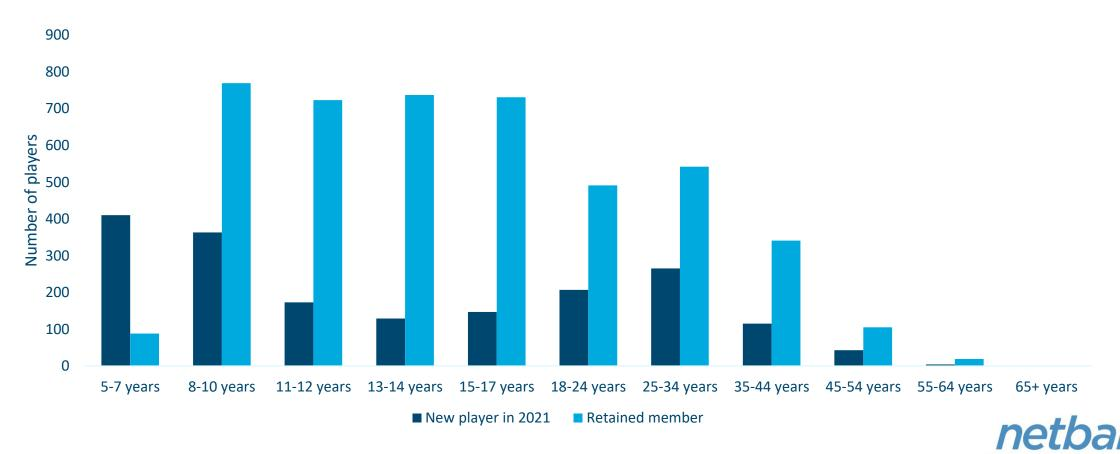






97% live in socio-economically disadvantaged areas

Participation across all ages, by retention status



WHAT DOES PARTICIPATION LOOK LIKE?



of all netball sessions per year were played through a Club/ Association in the region (avg. 36 sessions)



Sport and recreation sessions in gained by playing netball
But still 47% of players a 'minimally active' or 'inactive'

63% of players identify as "Netballers"

Swimming

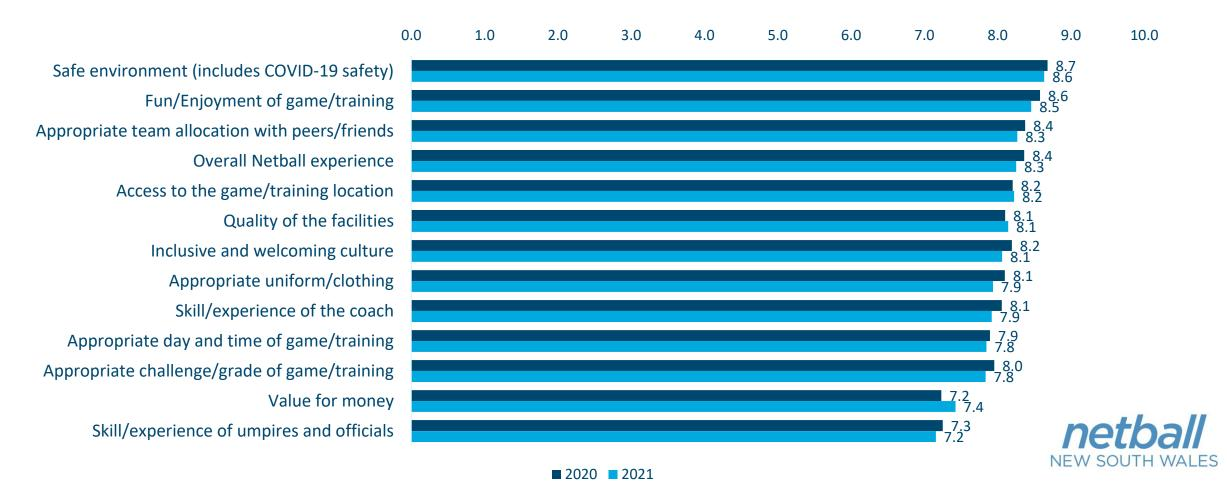
Basketball

P Dance

Gymnastics

were also popular activities among netball players.

Rating of experience playing Netball



MAIN REASONS TO PLAY





TO BE PART OF A TEAM



FOR FUN/ ENJOYMENT



TO PLAY COMPETITIVELY

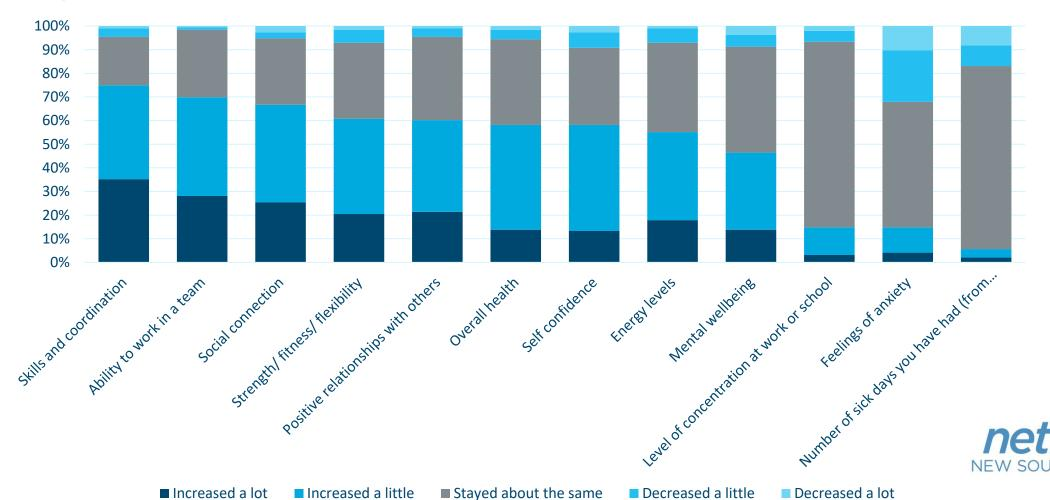
MAIN REASONS TO BE CONSIDERING QUITTING





71% OF SURVEY PARTICIPANTS WERE PLANNING TO CONTINUE PLAYING NEXT YEAR

Impacts of netball

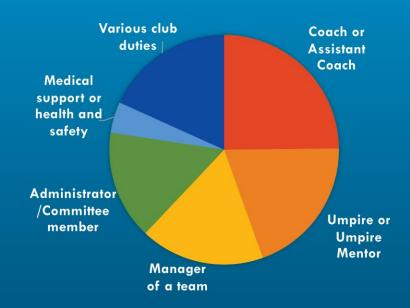






They have been contributing to netball through non-player roles for **31% of their lives**

ROLES FULFILLED BY PARTICIPANTS



TOP REASON FOR TAKING PART IN NONPLAYER ROLES

- **√**TO BE PART OF THE NETBALL COMMUNITY TO GIVE BACK
- **✓**TO DEVELOP ATHLETES AND HELP THEM ACHIEVE THEIR GOALS
- **√** TO BE MORE INVOLVED WITH FAMILY MEMBERS INTERESTS

RETENTION OF NON-PLAYERS



OF NON-PLAYERS WERE
PLANNING TO CONTINUE
TAKING PART IN THE NEXT
12 MONTHS

PREFERRED FORM OF RECOGNITION



BEING ACCEPTED AS A VALUED TEAM MEMBER



PERSONAL THANK YOU



FEEDBACK ABOUT MY CONTRIBUTION

UMPIRES IN WEST CENTRAL WEST



ON AVERAGE UMPIRES HAD COMPLETED NETBALL NSW ONLINE EDUCATION IN THE PAST 12 MONTHS (80%)

EDUCATION QUALITY WAS RATED HIGHLY





- WHITE TOP
- WHITE SKIRT
- LEGGINGS/ TIGHTS / TRACKPANTS



- WHITE TOP
- LEGGINGS/ TIGHTS / TRACKPANTS